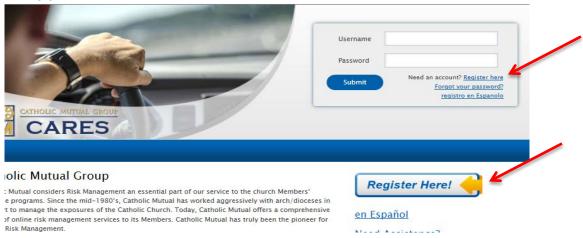
Catholic Mutual Safety Education Solutions

Be Smart - Drive Safe

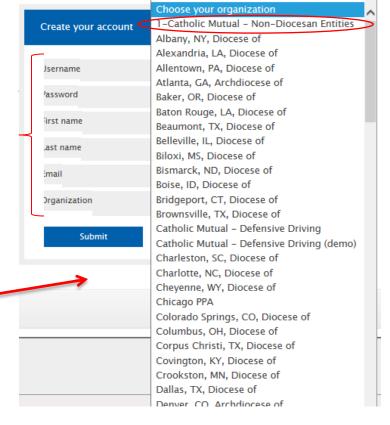
End-User Instructions

Self-Register:

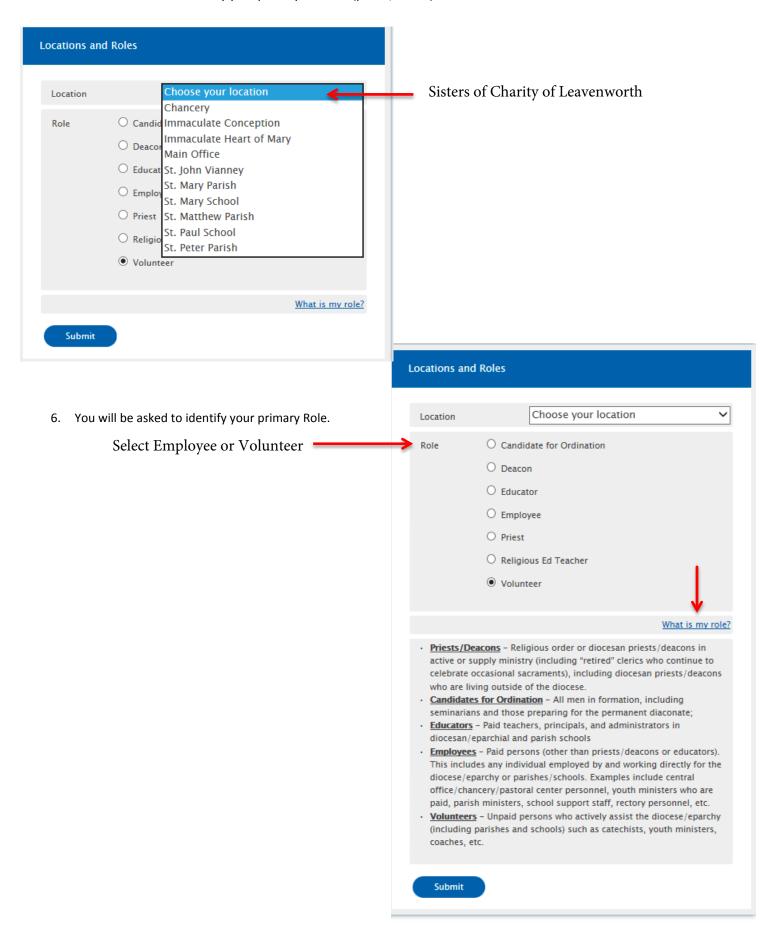
- 1. Open your browser and navigate to www.catholicmutual.org. Compatible browsers include Internet Explorer 9 or higher, Firefox, Chrome, and Safari. Training is not compatible with portable devices such as iPods, tablets or smart phones at this time. If you view the training on one of these devices, you will not be able to take the test at the end and will not get credit for the training.
- 2. Select the 'Defensive Driving' Icon. This will direct you to the Safety Education Solutions platform. Click on "Register here".




- 3. Complete the requested information, noting the following:
 - Because every user across the entire in2vate system must have a unique Username, we recommend that you use your complete email address.
 - b. Create a password that is at least 6 characters long.
 - c. You are able to change your password at any time by clicking "Update My Account" in the upper right-hand corner of the screen. Type your new password and hit "save".
 - d. If you do not have an email account, choose a highly unique User Name and enter noaddress@example.com in the Email area.
- Select your Organization (your Arch/Diocese). Click "Submit".



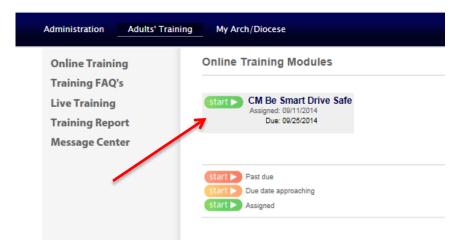
5. You will be asked to identify your primary Location (parish/school).



- 7. The system will refresh and ask you to login with your new Username and Password.
- 8. Once logged into your account, you will be able to select and complete the *Be Smart Drive Safe* module, along with others as required. Click the green 'Start' to launch the training.







You no longer need to email or print your certificate, the completion of your training will be available to your system administrator.

Please contact in2vate at 1-800-205-5262 for technical questions, web assistance, or site functionality. For all other questions, please call Lori Kortright at 1-800-228-6108 ext. 2385.